SEAT MÓ CATALOGUE



INDEX

- O1 SEAT MÓ
- **02** SEAT MÓ RANGE
- **03** SEAT MÓ 125 PERFORMANCE
- **04** SEAT MÓ 125
- **05** SEAT MÓ 50
- **06** SEAT MÓ CONNECTIVITY
- **07** SEAT MÓ ACCESSORIES



FOR URBAN LIVING

At SEAT, we empower a more dynamic and sustainable way of living in a constantly transforming world.

Inspired by the non-stop city of Barcelona, SEAT MÓ is made for urban lovers who make the most of high-intensity city life, those who expect no limitations. Our wide range of electric and sustainable mobility solutions are designed for you to enjoy every day with the same intensity and excitement as riding on a racetrack.

SEAT MÓ RANGE

ZERO EMISSIONS, ZERO NOISE

SEAT MÓ is the 100% electric urban mobility range that's committed to a cleaner environment and keeping you in perfect harmony with the flow of your city.

REMOVABLE BATTERY FOR EASY CHARGING

A portable solution to make charging easier, our certified batteries can simply be plugged it into a conventional socket or removed from the scooter and transported to a more convenient place to charge up.

TWO'S A COMPANY

With storage space for two helmets, the only question is, who will you take along for the ride?

LED DISPLAY

All your driving data is displayed crystal clear on the striking LED screen.



SEAT MÓ 125 PERFORMANCE

From the racetrack to the city.

Meet the new SEAT MÓ 125 Performance: our fastest and most powerful electric scooter. It comes equipped with next-level technology, and thanks to its endurance and reliability, 2 Guinness World Records.

For those who never stop moving, in the city and beyond.

100% electric 100% performance.

Enjoy our video:





EXCLUSIVE COLOURS

Your SEAT MÓ 125 Performance is available in Barcelona Grey and Tarifa Blue.

Which one do you want to mix your city up with?

Barcelona Grey

Tarifa Blue



SHAD SPORT SEAT

The premium quality SHAD seat adds anti-slip security, safety and comfort to your sporty ride.

BLACK GLOSS DESIGN

Sleek, stylish body details make your scooter reflect the glow of the city night.



OUR FASTEST AND MOST POWERFUL ELECTRIC SCOOTER

DRIVING MODES

3 driving modes including Eco, City and Sport are adaptable to your mood and your riding style.

REVERSE GEAR

Effortlessly back out of those tight spots with this exclusive MÓ feature.

QUICK OFF THE MARK


With acceleration from 0-50 km/h in only 2.9 sec, it's perfect for navigating the city and beyond.

eBOOST

Activating eBoost allows the SEAT MÓ 125 Performance to reach speeds of up to 105 km/h - for when you need that extra push to overtake.

ÖHLINS SUSPENSION

Whether you prefer comfort or dynamic riding, premium Öhlins rear suspension is adjustable to suit how you ride.



GALFER BRAKES

High-performance front and rear brake pads by Galfer ensure controlled braking in every situation.



EASY CHARGING

Fully chargeable in just 6-8 hours, your MÓ 125 Performance is always fully boosted in the morning.



With a range of 133 km, you're fully covered for weekend trips away and daily commutes.

TECHNICAL SPECS

SEAT MÓ 125 PERFORMANCE

MAIN FEATURES

Range (km)
Max. speed (km/h)
Acceleration 0-50 km/h (s)
Maximum power peak kW
Equivalente a
Brake system

Front/Rear Brake Pads
Front suspension

Rear suspension

Colors
Driving modes

133 City mode

95 2.9

11.5

125cc

Hydraulic system with CBS and electric regeneration.

Galfer 1064 FDS546/Galfer FD145 G 1054 Conventional upright fork with high quiality gold finish

Öhlins single rear shock absorver, adjustable in: pressure adjustment and rebound adjustment Barcelona grey/Tarifa blue Eco/City/Sport

MOTOR

Engine type Maximun Power kW Max. torque at wheel (Nm) Brushless electric motor 7.5 11.5 at 590 RPM 119

BATTERY (AH/A)

Batery type
Batery (kWh)
5.6
Battery Voltage (V), Charging time AC (h)
Number of cells
Mass od the propulsion battery (Kg)
Lithium-ion battery
5.6
(V) 51, (h) 6-8
308
41

CONSUMPTION (WMTC)

Electric consumtion (kWh/100 km) 7
Range (km) 133

CHASIS

Front brakes outer diameter (mm) 260
Rear brakes outer diameter (mm) 240

WHEELS

Rims 15" (Front) + 14" (Rear) **Tyres** 120/70-15 (Front) + 140/70/ 14 (Rear)

DIMENSIONS PACKAGE

Length/ width/height (mm)2026/722/1193Wheelbase (mm)1427Front/Rear track (mm)1525/1505Boot capacity (l)2 helmets

WEIGHTS

In running order with driver (kg) with battery In running order with driver (kg) Fr./Re.

Max.weight allowed (kg)

227 (with driver 72 Kg)
93/134 (with driver 72 Kg)
320

SEAT MÓ 125

Move light, move free.

The SEAT MÓ 125 is the electric way to move through your city with ease. An eco-friendly mobility solution made for bold future living.

100 % electric. Zero noise. Zero emissions. With 3 colours to choose from.

Enjoy our video:



EXCLUSIVE COLOURS

Your SEAT MÓ 125 is available in 5 exclusive colours. Choose yours and move with the flow and in style.

Which one do you want to mix your city up with?


Barcelona Grey

Pamplona Red

Menorca White

Tarifa Blue

Dark Aluminium





DESIGNED TO BE RIDDEN

A high-performance, purely electric scooter that goes 0-50 km/h in 3.9 seconds. Cruise in total comfort with high-end technology designed to be quick off the mark.

MADE TO GO PLACES

A top speed of 95 km/h allows for safer travel on roads going out of town.

EQUIPPED TO GO FURTHER

A range of more than 125 km gives you the freedom to fully explore the city, as well as beyond.

REMOVABLE BATTERY

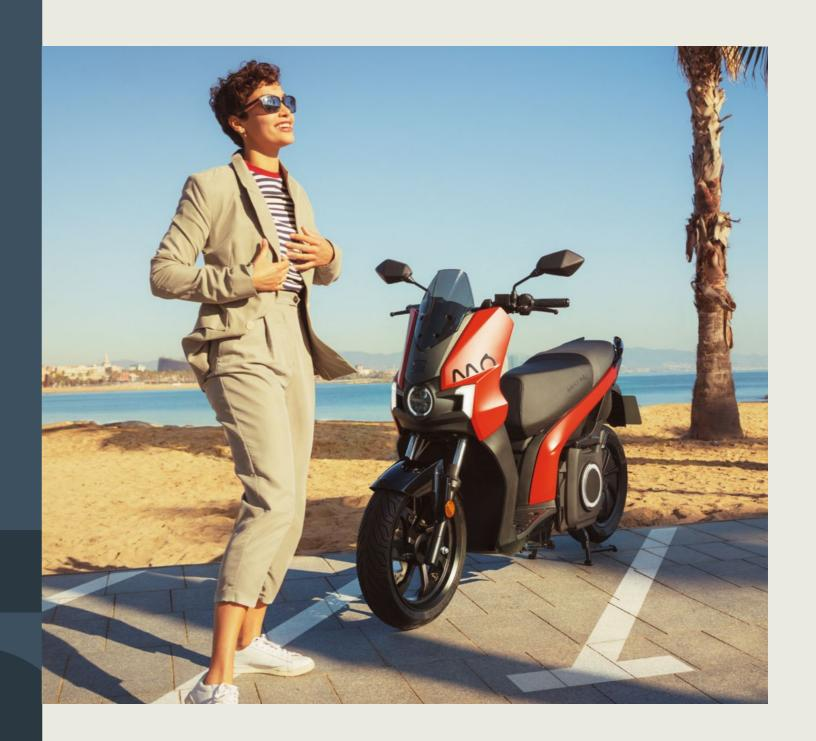
A portable solution that allows for easy recharging, no matter where you are. Simply remove the battery and take it to the most convenient power supply using the trolley system.

REAR LED LIGHTS

100% LED lights are the sustainable option to help you see and be seen in low light.

FRONTAL LIGHT

Futuristic design and improved efficiency to enhance visibility for everyone on the road, for you to get from A to B, safer and easier.



TECHNICAL SPECS

SEAT MÓ 125

MAIN FEATURES

Range (km)
Max. speed (km/h)
Acceleration 0-50 km/h (s)
Maximum power peak kW
Equivalente a
Brake system

Front/Rear Brake Pads Front suspension

Rear suspension

Colors Driving modes 133 City mode

3.9 7 125cc

95

Hydraulic system with CBS and electric regeneration.

Sintered metal Conventional upright fork

Rear shock absorver

Barcelona grey /Tarifa blue Eco/City/Sport

MOTOR

Engine type Maximun Power kW Max. torque at wheel (Nm) Brushless electric motor 7 11.8 at 590 RPM 110

BATTERY (AH/A)

Batery type
Batery (kWh)
5.6
Battery Voltage (V), Charging time AC (h)
Number of cells
Mass od the propulsion battery (Kg)
Lithium-ion battery
5.6
(V) 51, (h) 6-8
308
41

CONSUMPTION (WMTC)

Electric consumtion (kWh/100km) 7
Range (km) 133

CHASIS

Front brakes outer diameter (mm) 260
Rear brakes outer diameter (mm) 240

WHEELS

Rims 15" (Front) + 14" (Rear) **Tyres** 120/70-15 (Front) + 140/70/14 (Rear)

DIMENSIONS PACKAGE

Length/ width/height (mm)2026/722/1193Wheelbase (mm)1427Front/Rear track (mm)1525/1505Boot capacity (l)2 helmets

WEIGHTS

In running order with driver (kg) with battery In running order with driver (kg) Fr./Re.

Max.weight allowed (kg)

227 (with driver 72 Kg) 93/134 (with driver 72 Kg)

320

SEAT MÓ 50

Extra stable, extra safe. The all-electric 50cc scooter is the smoother, better way to get around town, with common technology and design features as the SEAT MÓ 125.

Enjoy our video:



EXCLUSIVE COLOURS

Which one do you want to mix your city up with?

Barcelona Grey

Tarifa Blue



RIDEABILITY

The SEAT MÓ 50 is designed to offer the same accessability and output as a 50cc engine.

ACCELERATION

Go from 0-45 km/h in just 3.8s.

CHARGING TIME

Fully charge up in only 6-8 hours and hit the town.

TOP SPEED

Reach top speeds of 45 km/h and navigate your city with ease.

MORE RANGE FOR MORE LIVING

A range of 172 km easily covers your daily urban commutes, and weekend trips.

REVERSE GEAR

An exclusive feature to MÓ that really helps you manoeuvre urban environments with limited space.

ECO, CITY OR SPORT?

3 driving modes adapt your MÓ to suit your riding style.

TECHNICAL SPECS

SEAT MÓ 50

MAIN FEATURES

Range (km)
Max. speed (km/h)
Acceleration 0-50 km/h (s)
Maximum power peak kW
Equivalente a
Brake system

Front/Rear Brake Pads Front suspension

Rear suspension

Colors Driving modes 146 City mode/172 Eco mode

45

5.5 City mode/3,8 Sport mode

4

50cc

Hydraulic system with CBS and electric regeneration

Ventilated disc brakes Conventional upright fork

Rear Shock Absorver

Barcelona grey/Tarifa blue Eco/City/Sport

MOTOR

Engine type Maximun Power kW Max. torque at wheel (Nm) Brushless electric motor 4 7.3 at 590 RPM 100

BATTERY (AH/A)

Batery type
Batery (kWh)
5.6
Battery Voltage (V), Charging time AC (h)
Number of cells
Mass od the propulsion battery (Kg)
Lithium-ion battery
5.6
(V) 51, (h) 308
308
41

CONSUMPTION (WMTC)

Electric consumtion (kWh/100km) 5.8

Range (km) 5.8

16 City mode/172 Eco mode

CHASIS

Front brakes outer diameter (mm) 260
Rear brakes outer diameter (mm) 240

WHEELS

 Rims
 15" (Front) + 14" (Rear)

 Tyres
 120/70-15 (Front) + 140/70/14 (Rear)

DIMENSIONS PACKAGE

Length/ width/height (mm)2026/722/1193Wheelbase (mm)1427Front/Rear track (mm)1525/1505Boot capacity (l)2 helmets

WEIGHTS

In running order with driver (kg) with battery In running order with driver (kg) Fr./Re.

Max.weight allowed (kg)

227 (with driver 72 Kg)
93/134 (with driver 72 Kg)
320

SEAT MÓ CONNECTIVITY

SEAT MÓ APP

With the SEAT MÓ app you can enjoy a range of features available on all our models.

ONLINE REMOTE SERVICES

Free to roam without a worry. Receive alerts about the status of your scooter in real time, wherever you are.

KEYLESS

Your smartphone can be used to unlock and start up, meaning you can say goodbye to bulky keys.

REAL-TIME UPDATES

Track your scooter and see its location in real time. Your riding data can also be monitored and updated instantly via the app.



DOWNLOAD

MOTOR BLOCK

This handy theft-prevention solution can be controlled remotely to disable the ignition of your motor and stop thieves in their tracks. Unblocking is as simple as blocking.

ALARM SYSTEM

The state-of-the-art alarm system is designed to attract attention when it's receiving the wrong kind.



SEAT MÓ ACCESORIES

Looking for more? Check out our range of accessories that make your commute more fun, while increasing comfort and safety on the road.

MOBILE SUPPORT

Keep your phone where you can see it with this support and holster for your mobile. Fitted with an articulated support for increased visibility to get you around town, safer and easier.




GLOVES: HEBO CITY WINTER, HEBO CITY SUMMER

Neither the cold winter mornings nor the summer afternoons need be a problem. Both summer and winter options add protection and comfort for your hands. All year round.

HELMETS: HEBO FULL FACE, HEBO JETT

Who says safety gear can't look good too?



DISC BRAKE PADLOCK

Extra prevention against theft, the bike lock is a sure way to find your scooter where you parked it.

LEG COVER

Why suffer the elements when you don't need to? The leg cover protects your lower half against wind and rain.

LOOKING TO BRING MORE?

Our 90-litre storage box gives you space for any adventure you have in mind.

